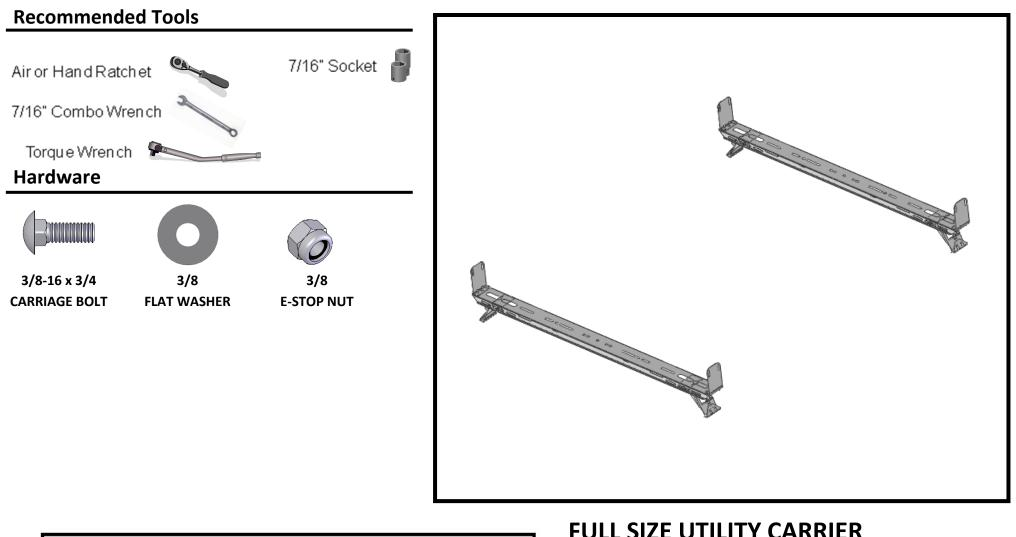


# ASSEMBLY / INSTALLATION INSTRUCTIONS

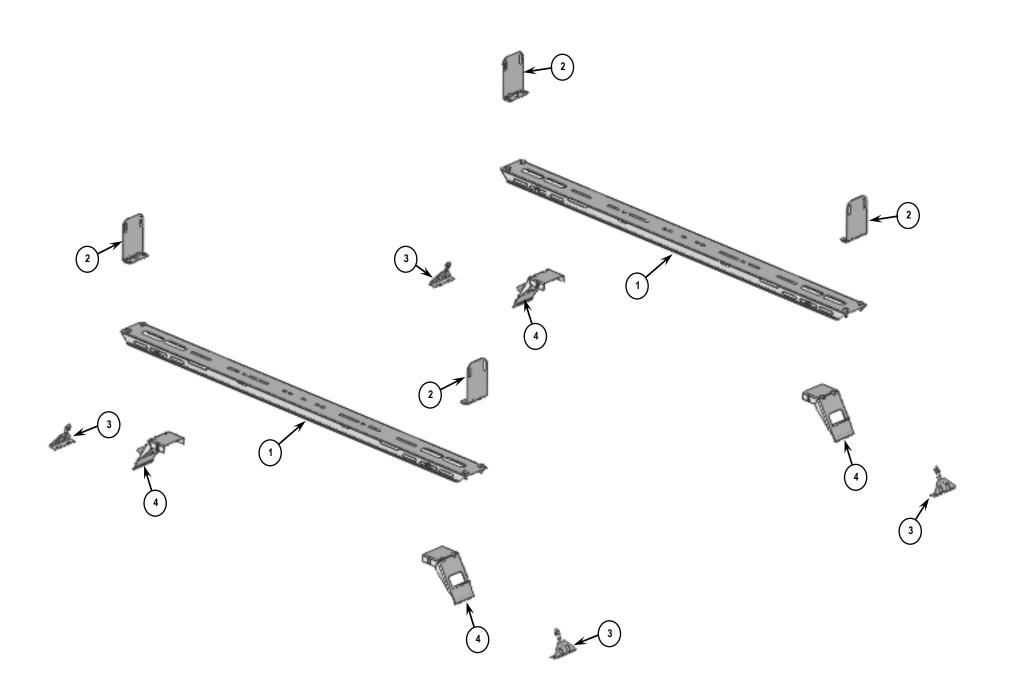


Review this document to ensure that all parts and hardware are included in the package, before installation. In the event that parts are missing please contact Masterack @ 1-800-222-8785, to re-order missing parts.

# **FULL SIZE UTILITY CARRIER**

022553KP

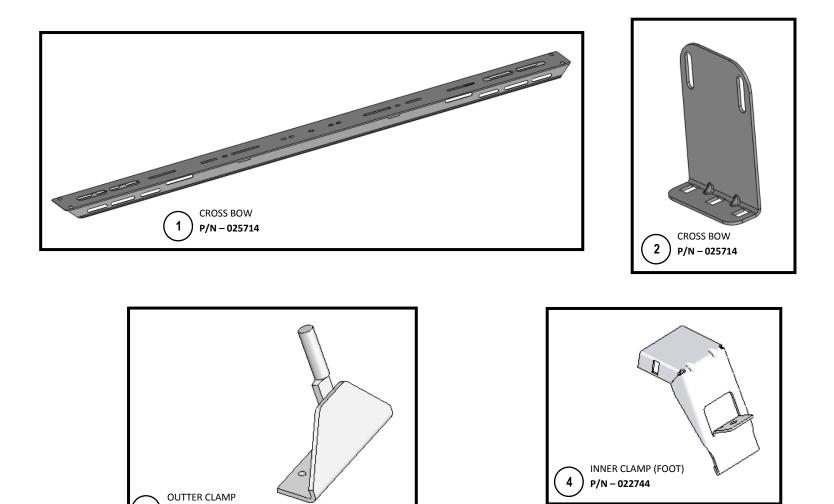






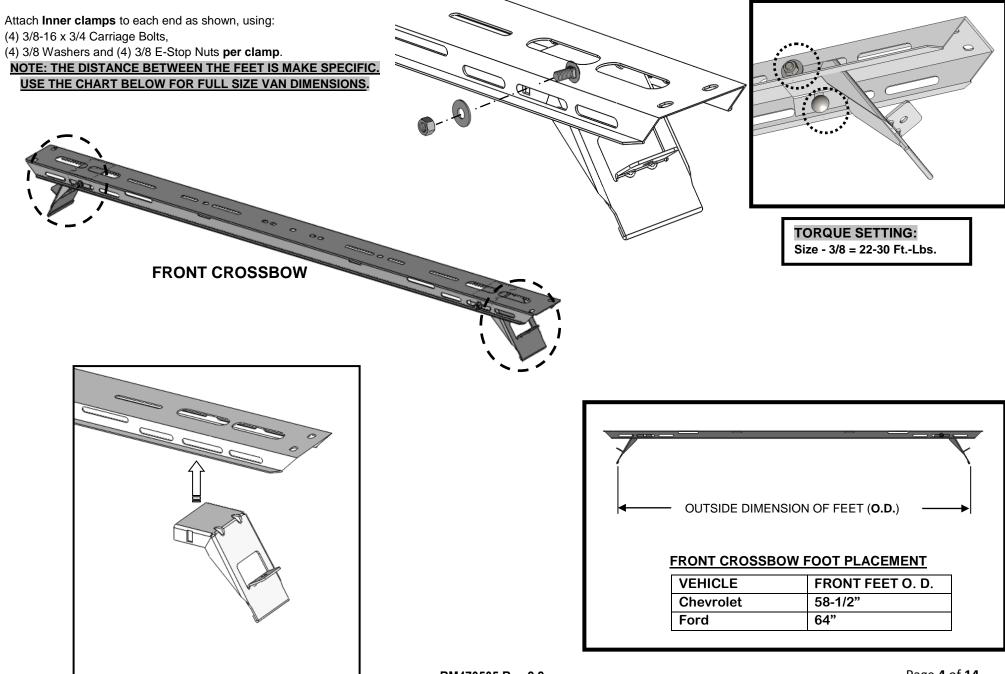
3

P/N -022743



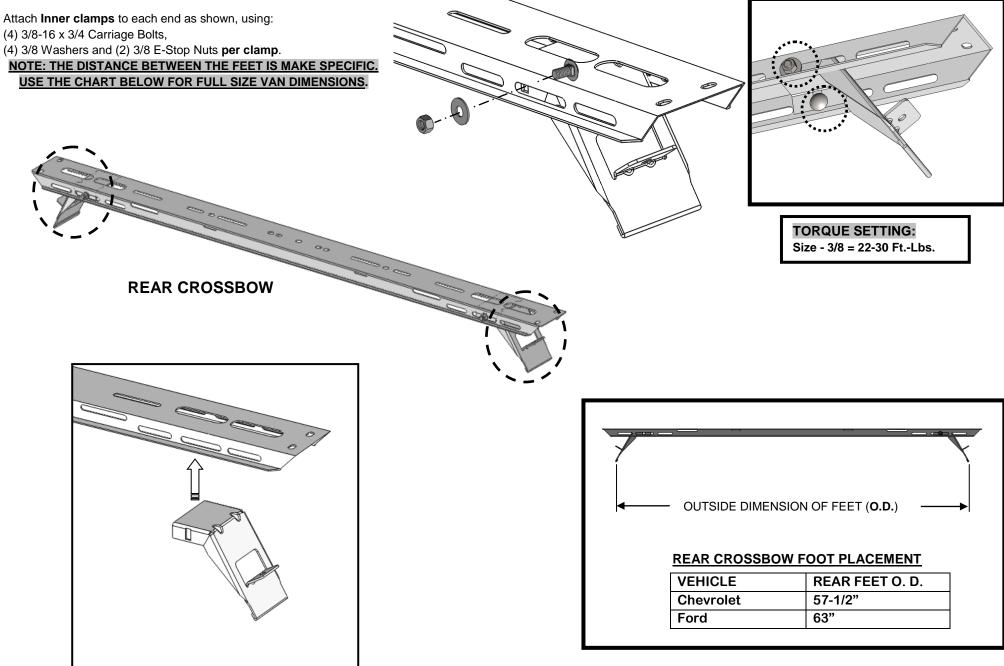


#### ATTACHING INNER CLAMPS (FEET)

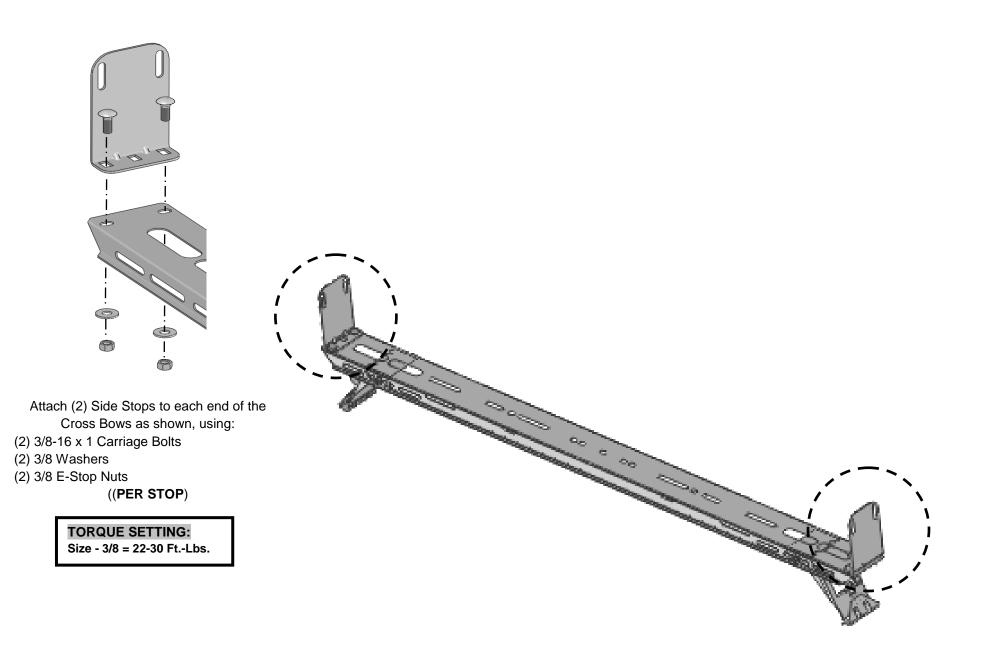




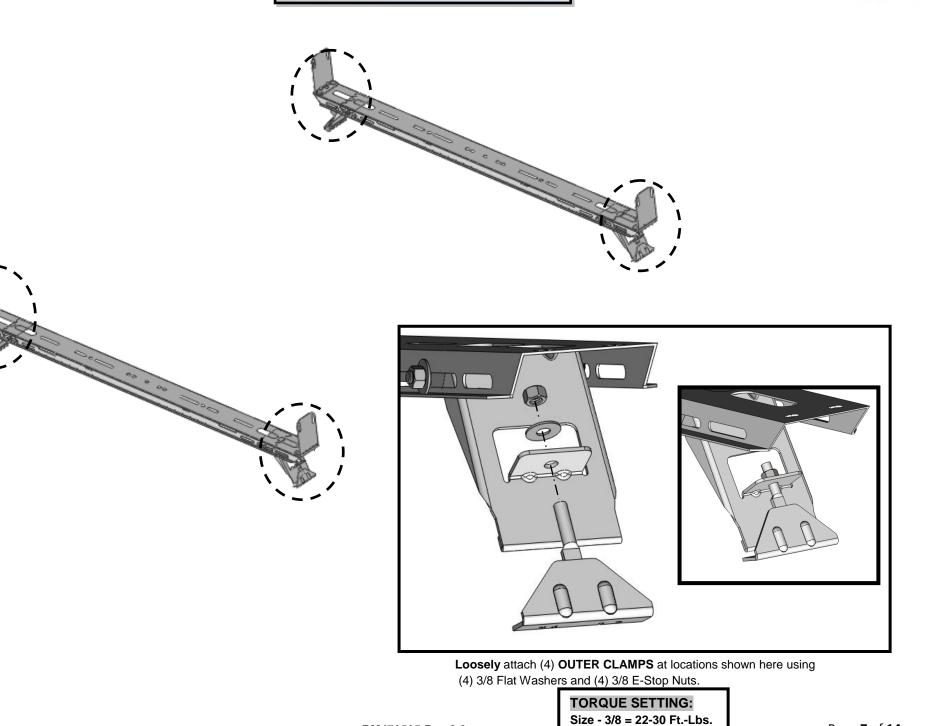
#### ATTACHING INNER CLAMPS (FEET)










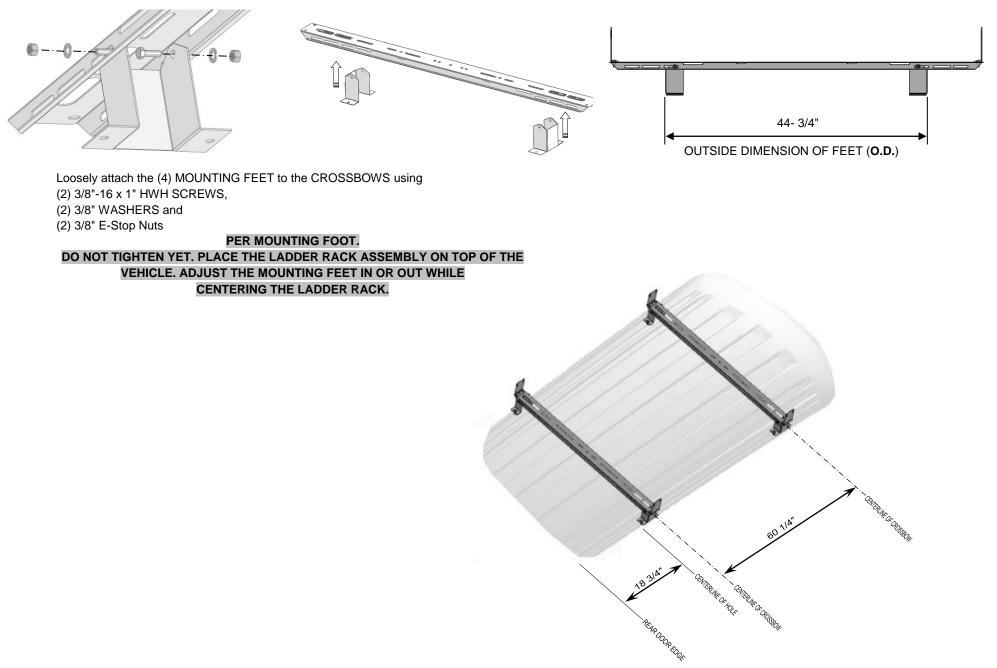






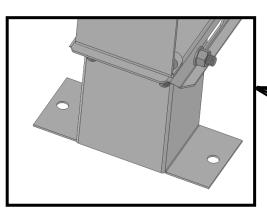


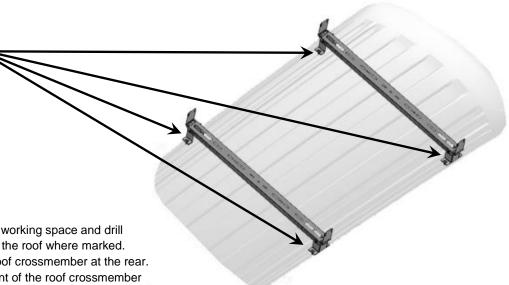
### **APPLICABLE TO CARAVAN INSTALLATION**

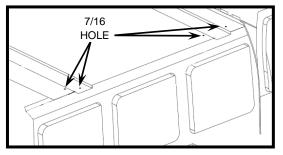




#### **APPLICABLE TO CARAVAN INSTALLATION**

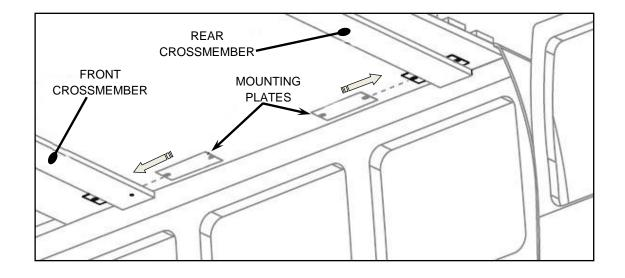




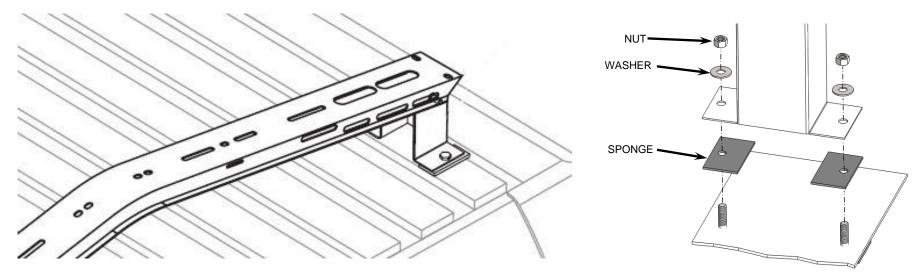


Remove the Utility Carrier to allow working space and drill eight **7/16**" diameter holes through the roof where marked. Your drilled holes should straddle the roof crossmember at the rear. At the front, one hole will fall to the front of the roof crossmember and the other hole will go through the roof crossmember.

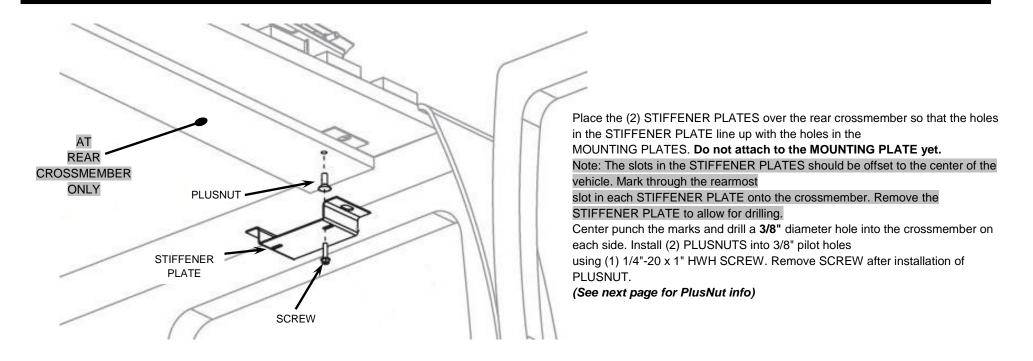
Remove the Utility Carrier to allow working space and drill eight **7/16**" diameter holes through the roof where marked. Your drilled holes should straddle the roof crossmember at the rear. At the front, one hole will fall to the front of the roof crossmember and the other hole will go through the roof crossmember.

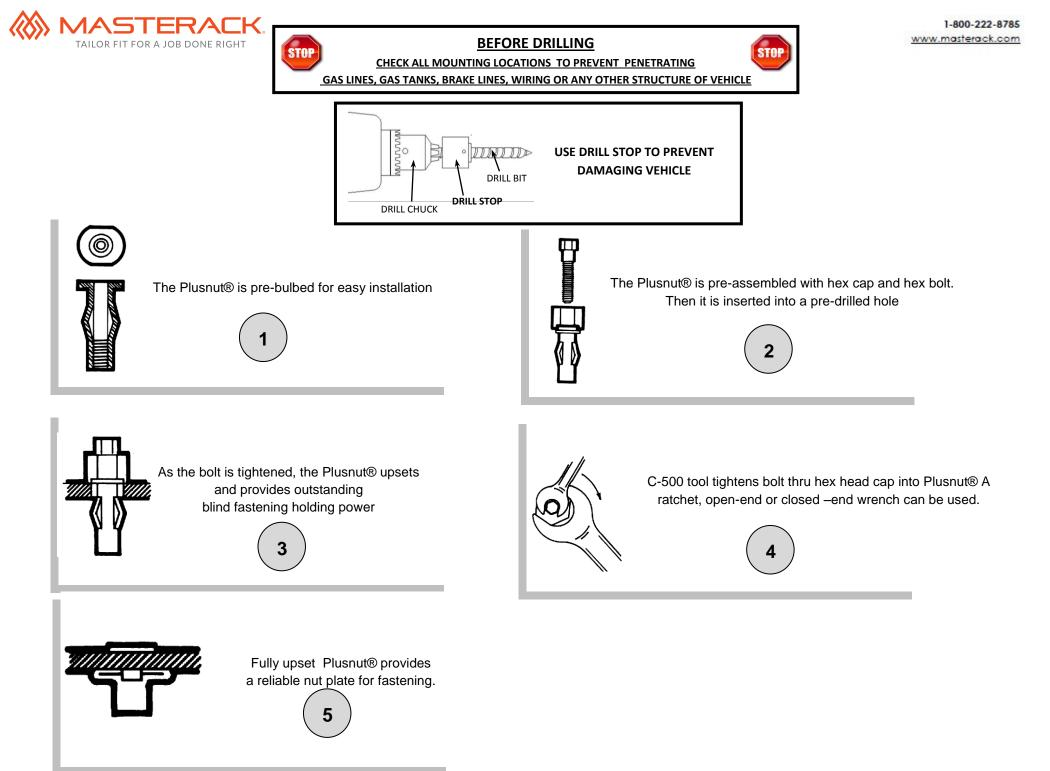






Reposition the Utility Carriers and place the (8) SPONGES between each of the MOUNTING FEET and the roof. Insert (8) 3/8" NEOPRENE WASHERS and (8) 3/8" x 1-1/2" SCREWS through each of the holes in the MOUNTING FEET from the top.

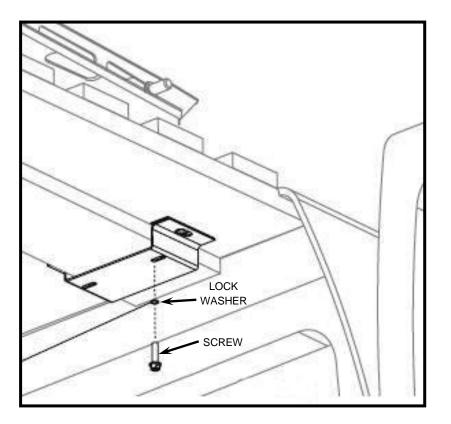






#### **APPLICABLE TO CARAVAN INSTALLATION**


1-800-222-8785 www.masterack.com

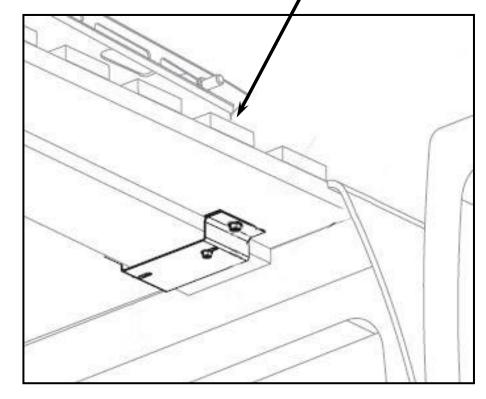


Replace the STIFFENER PLATES over the MOUNTING PLATES and secure with (2) 1/4" SPLIT LOCK WASHER and (2) 1/4"-20 X 1" HWH SCREW

WASHER NUT Place (8) 3/8" WASHERS and (8) 3/8" E-Stop Nuts on all 3/8" x 1-1/2" SCREWS

#### and tighten to a recommended torque of 30ft-lbs. FAILURE TO PERFORM THIS STEP COULD RESULT IN VEHICLE DAMAGE.







## 3 Year / 36,000 Mile Limited Warranty

MASTERACK<sup>®</sup> commercial van and pickup equipment is warranted to be from defects in material and workmanship, under normal use and service for a period of one (1) year from date of purchase. Factory installations, and products installed in new vehicles by an authorized MASTERACK<sup>®</sup> installer are warranted for (3) years or 36,000 miles (60,000 KM), whichever comes first. This warranty covers only repairs, or at MASTERACKS' discretion, replacement to correct any defects related to materials and workmanship.

### This warranty does not apply to:

- Additions, alterations, or installations made by persons including dealers, other than MASTERACK<sup>®</sup> and it's authorized distributors, made in accordance with MASTERACK<sup>®</sup> specifications and / or instructions, nor to defects arising out of attribute to such additions, alterations or installations.
- Defects attributable to abuse or misuse of the product, misapplication, negligent accident, modification or tampering.
- Damage resulting from failure to promptly notify and comply with the instructions of the dealer or manufacturer about defects when noted.
- Any incidental or consequential damages connected with a defect, either while under warranty or afterward, including the cost of a rental truck and / or loss or revenue.

#### THE WARRANTY IS THE ONLY WARRANTY APPLICABLE TO A MASTERACK PRODUCT PURCHASE. ALL OTHER WARRANTIES, EXPRESSED OR IMPLIED, INCLUDING BUT NOT LIMITED TO, THE IMPLIED WARRANTIES OR MERCHANTABILITY AND FITNESS FOR A PARTICULAR PURPOSE ARE DISCLAIMED. MASTERACK® AND ITS SUBSIDIARIES, SHALL NOT BE LIABLE FOR ANY INCIDENTAL OR CONSEQUENTIAL DAMAGES ARISING OUR OF ANY BREACH OF THIS WARRANTY, NOR SHALL THE DAMAGES EXCEED THE RETURN AMOUNT OF THE PURCHASE PRICE PAID BY THE ORIGINAL PURCHASER.

Warranty claims must be submitted to either your sales representative or a customer service representative at **1-800-222-8785**. The vehicle must be delivered to the original MASTERACK® authorized dealer for inspection and any warranty service. Any warranty service to be performed by a source other than MASTERACK® location or an approved MASTERACK® distributor must be authorized in advance of the repairs by the MASTERACK® Warranty Administrator and a purchase order issued by MASTERACK® in advance or repairs for the authorized repairs.